



9

Research Article

Potential of application of IRT-T research reactor as the solution of the problem of graphite radwaste disposal^{*}

Alexander O. Pavlyuk¹, Sergey G. Kotlyarevsky¹, Evgeny V. Bespala¹, Yuliya R. Bespala²

1 JSC "Pilot and Demonstration Center for Decommissioning of Uranium-Graphite Nuclear Reactors", 13 Avtodoroga st. bld. 179a, Seversk, 636000 Russian Federation

2 National Research Tomsk Polytechnic University, 30 Lenin ave., Tomsk, 634050 Russian Federation

Corresponding author: Alexander O. Pavlyuk (seversknet@rambler.ru)

Academic editor: Elena Artyushkova • Received 23 October 2018 • Accepted 12 November 2018 • Published 26 November 2018

Citation: Pavlyuk AO, Kotlyarevsky SG, Bespala EV, Bespala YR (2018) Potential of application of IRT-T research reactor as the solution of the problem of graphite radwaste disposal. Nuclear Energy and Technology 4(2): 127–133. https://doi.org/10.3897/ nucet.4.30771

Abstract

Aspects of handling irradiated graphite during decommissioning uranium-graphite reactors (UGR) of different types were investigated. It was demonstrated that handling reactor graphite is complicated by the presence in the composition of graphite of long-lived radionuclides, especially ¹⁴C, which may get entrained in biological cycles since carbon constitutes one of the main components of biological chains. Practical implementation of the process of selective separation of ¹⁴C can significantly reduce potential danger represented by graphite radioactive wastes due to the reduction of graphite activity as related to the isotope in question, as well as due to the reduction of the leaching rate by separating ¹⁴C isotope which is the most weakly bound within the graphite structure. Conclusion was formulated that analytical measurement methodologies and calculation methods allow reliably estimating only the total quantity of 14C accumulated in graphite, the contribution of ¹⁴C accumulation channel from ¹³C(n, γ)¹⁴C reaction, as well as the total contribution of ¹⁴N(n, p)¹⁴C reaction on nitrogen impurities and on nitrogen contained in purge gas. Method was suggested for estimating the values of contributions of different channels of accumulation on nitrogen impurities and nitrogen contained in purge gas using IRT-T research reactor (Tomsk, Tomsk Region). Parallel irradiation of batches of samples of non-irradiated (fresh) reactor-grade graphite contained in different gaseous media constitutes the basis of the study. Algorithm was suggested for calculating contributions of all channels of ¹⁴C accumulation according to the results of measurements to be obtained in the proposed studies. Recommendations were formulated on the use of all brands of graphite applied for manufacturing elements of graphite stacks of uranium-graphite reactors designed in Russia for determining selectively separated fraction of ¹⁴C for all types of graphite radioactive wastes by the companies in the RF which operated (are operating) the uranium-graphite reactors. Time of exposure of samples of irradiated graphite in the GEK-4 horizontal experimental channel of the IRT-T reactor was calculated and was found to be equal to ~ 10 days. Methodology was suggested for conducting a series of experiments for determining the values of contributions of ¹⁴C accumulation channels in the irradiated reactor graphite. The methodology suggested can be applied for determining fraction of selectively separated ¹⁴C in irradiated graphite elements of practically all uranium-graphite nuclear reactors, including reactors operated abroad Russia, under the condition of maintaining carbon dioxide gas atmosphere in one of the irradiated containers.

* Russian text published: Izvestiya vuzov. Yadernaya Energetika (ISSN 0204-3327), 2018, n.1, pp. 87-98.

Copyright Pavlyuk AO et al. This is an open access article distributed under the terms of the Creative Commons Attribution License (CC-BY 4.0), which permits unrestricted use, distribution, and reproduction in any medium, provided the original author and source are credited.

Keywords

Irradiated reactor-grade graphite; uranium-graphite reactor; research reactor; IRT-T

Introduction

Significant number of nuclear installations equipped with uranium-graphite reactors (UGR) of different types and intended for different purposes were put into operation on the territory of the Russian Federation during the period of establishment and development of nuclear industry and power generation including the following:

- 13 production uranium-graphite reactors (PUGR);
- -AM-1 uranium-graphite reactor of the Obninsk NPP;
- two UGR AMB-100 and AMB-200 of the Beloyarsk NPP AGC;
- four UGR of EGP type of the Bilibino NPP;
- eleven RBMK reactors of the Leningrad, Kursk and Smolensk NPPs.

Preparation is ongoing at present to decommissioning several already shut down reactors including PUGRs, reactors of the Beloyarsk and Obninsk NPPs. Operations were completed in 2015 in accordance with the project on decommissioning EI-2 PUGR (Pavliuk et al. 2018). Service life of the majority of NPP power units including the extension will expire in the nearest future during the period of about 10 - 15 years. Shutting down power units of the Leningrad NPP is tentatively planned to be implemented during the next few years as follows: Unit 1 - 2018, Unit 2 - 2020, Unit 3 - 2024, Unit 4 - 2026.

As applied to the operation of UGR, especially power units of nuclear power plants, handling irradiated reactor-grade graphite is one of the main tasks. Dynamics of accumulation of irradiated graphite with final decommissioning of UGR in the RF is presented in Fig. 1 (Romenkov 2011).

Resolution of the problem of handling reactor graphite is aggravated by the presence in the composition of grap-

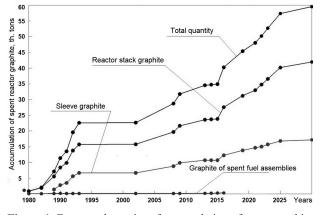


Figure 1. Forecast dynamics of accumulation of spent graphite in Russia. Sources: data from NIKIET (Romenkov 2011);

hite parts of long-lived radionuclides (¹⁴C, ³⁶Cl, actinides). Notably, overall quantity of irradiated reactor graphite in Russia reaches ~60 thousand tons.

It has to be taken into consideration that the problem of spent reactor graphite is important for a number of other countries. About 250 UGR are built around the world and significant quantities of irradiated graphite were accumulated equal to around 230 – 250 thousand tons. Apart from Russia the problem of handling irradiated reactor graphite is important, in the first place, for the UK (more than 77 thousand tons), for the USA (more than 50 thousand tons) and for France (more than 23 thousand tons) (Dunzik-Gougar and Smith 2014, LaBrier and Dunzik-Gougar 2015, Liu et al. 2016). At present there is no coordinated approach to the solution of the problem of irradiated graphite disposal developed in the world (LaBrier and Dunzik-Gougar 2015).

The key problem determining complexity of handling irradiated graphite is the presence in graphite radioactive wastes of long-lived ¹⁴C isotope ($T_{1/2} = 5730$ years) which can be entrained in the biological processes since carbon is on the main components of biological chains. ¹⁴C activity amounts to ~95 % of total activity of irradiated graphite and can reach the value in excess of 10⁶ Bq/g for the most energy loaded areas of graphite stacks.

Specific features of accumulation of ¹⁴C in reactor graphite

At first sight, the most "attractive" method for resolving problems associated with any radioactive wastes is the selective separation of radionuclides contained in them with minimum interference in the structure and chemical composition of material of radioactive wastes. Due to the fact that ¹⁴C and ¹²C isotopes represent isotopes of the same chemical element of which graphite is composed, separation of the "problematic" carbon isotope represents a technically and financially formidable task, similarly to all other processes associated with isotope separation. Methods of deep re-processing based on the transformation of graphite (including ¹⁴C) in gaseous form with subsequent alkaline washing result in significant (up to 10 times) increase of volume of radioactive wastes. Other methods were investigated as well including the following: OMS method (oxidation in molten salts), plasma chemical processing and others, but, however, neither of these methods offers resolution of the main problem, namely the problem of ¹⁴C.

However, there exist physical and chemical bases of selective separation of significant fractions of ¹⁴C from

Table 1. Main reactions of ¹⁴C formation in reactor graphite under neutron irradiation in UGR. Sources: data from (EPRI 2006).

Reaction	Cross-section σ, barn	Presence of isotope in natural element, %
$^{14}N(n, p)^{14}C$	1.81 ± 0.05	99.63 in natural N
$^{13}C(n, \gamma)^{14}C$	$(0.9 \pm 0.2) \cdot 10^{-3}$	1.07 in natural C

irradiated graphite without significant loss of mass of the main matrix material. Practical implementation of the process in question can significantly decrease the potential danger of graphite radioactive wastes due to the reduction of graphite activity with respect to the isotope under discussion and the rate of leaching by extraction of the weakest bound ¹⁴C.

The process of generation of ¹⁴C in graphite and its distribution in the structure of the material during UGR operation must be examined for estimating the possibility of implementation of the above approach.

Generation of ¹⁴C nuclide in reactor graphite during reactor operation is determined by neutron activation of ¹⁴N and ¹³C isotopes (Table 1) (EPRI 2006).

Mechanisms of ¹⁴C formation in graphite during UGR operation are following:

- 1. ${}^{13}C(n, \gamma){}^{14}C$. ${}^{13}C$ is the carbon isotope contained in natural mixture of isotopes and is uniformly distributed in the graphite crystalline structure.
- ¹⁴N(n, p)¹⁴C. ¹⁴N impurity (concentration in non-irradiated graphite is estimated to be within the range from 30 to 100 ppm) is contained in fresh graphite fractionally.
- In the form of solid substitution solution (uniformly distributed over the crystalline structure);
- In closed pores filled with air, as well as in the form of nitrogen adsorbed from air in the subsurface layer of pores and over crystallite boundaries.

Typical shape of distribution of impurity nitrogen in graphite in the subsurface layer is shown in Fig. 2 (IAEA 2007).

3. ¹⁴N(n, p)¹⁴C. ¹⁴N is contained in the composition of gaseous mixture blown through the graphite stack in the

100 80 80 40 40 20 50 100 150 200 5, nm

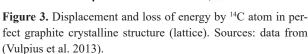
Figure 2. Relative distribution of nitrogen impurities in graphite sample in the subsurface layer. Sources: data were published by Takahashi R (IAEA 2007).

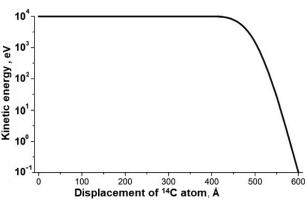
process of UGR operation and fills the whole volume of graphite pores available for gas. On the one hand, this leads to the adsorption of molecular nitrogen on the whole surface of graphite (including the external surface of pores, crystallites and microcrystallites), which may cause its subsequent activation with formation of ¹⁴C. On the other hand, implantation of reaction products in the crystalline lattice occurs as the result of nuclear reaction with emission of proton and ¹⁴C with recoil energy equal to 40 keV. Depth of implantation can reach ~ 60 nm (Fig. 3 (Vulpius et al. 2013)). Areas of ¹⁴C localization will be concentrated within the thin (up to ~ 60 nm) subsurface layer of graphite products, pore surfaces accessible for gas, as well as graphite crystallites and microcrystallites.

The mechanism in question predetermines heterogenous distribution in the graphite structure of ¹⁴C isotope formed from blowdown nitrogen and from part of impurity nitrogen concentrated inside the same subsurface layers of the graphite structure (see Figs. 2 and 3). Such distribution of ¹⁴C is observed in subsurface layer of parts of graphite cladding of uranium-graphite reactors operated in nitrogen or nitrogen-helium environment. Example of such distribution obtained by the authors by the method of layer-by-layer removal of surface layer is presented in Fig. 4 for graphite blocks of RBMK-1000 reactor of Unit 2, Leningrad NPP.

Thus, presence of heterogeneously distributed ¹⁴C offers the possibility, in principle, of selective separation of ¹⁴C with insignificant yield of ¹²C constituting the main mass of irradiated graphite.

For assessing advisability of practical implementation of the above described process for resolving the problem of graphite radioactive wastes, as well as for optimization of parameters of the suggested process it is necessary to first of all determine the fraction of heterogeneously dis-





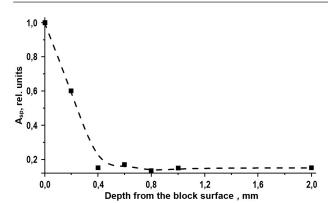


Figure 4. Typical distribution of ¹⁴C activity in subsurface layer of graphite blocks of RBMK-1000 reactor, Unit 2, Leningrad NPP. The distribution was defined by the authors. Initial data were experimental data of radionuclide measurements of graphite fragments from graphite blocks of RBMK-1000 reactor, Unit 2, Leningrad NPP.

tributed ¹⁴C for which organization of the process of selective separation is possible. This fraction is determined to a significant extent by the fraction of ¹⁴Cgenerated from nitrogen contained in blowdown gaseous mixture (nitrogen or nitrogen-helium).

A number of uncertainties are present in the calculation estimations of contributions of different channels of ¹⁴C accumulation in the total amount of accumulated ¹⁴C. Calculation estimation can be used with acceptable accuracy only for estimating contribution of ¹³C(n, γ)¹⁴C reaction, where ¹³C is the carbon isotope contained in the natural mixture of carbon isotopes (fraction is equal to 1.07%) and uniformly distributed in the graphite crystalline lattice. Measurements of specific activity of ¹⁴C demonstrate that contribution of this reaction in ¹⁴C accumulation in graphite of UGR amounts to not more than 5%. Uncertainties of calculation estimation emerge in the evaluation of contribution of ¹⁴N(n, p)¹⁴C reaction in total ¹⁴C activity because of the following:

Significant variation of nitrogen impurities in fresh graphite between different products (from 30 to 100 ppm), as well as variation of parameters of distribution of atoms of impurity nitrogen in the material structure;

- Uncertainties associated with correctness of determination of all factors determining the fraction of ¹⁴C formed in ¹⁴N(n,p)¹⁴C reaction from blowdown gas mixture remaining in the structure of irradiated graphite in the conditions of operational regimes of the reactor. It is specifically this part of ¹⁴C which determines the fraction of total amount of the isotope for which organization of the process of selective separation is potentially possible.
- Thus, analytical measurement methodologies and calculation methods allow reliably estimating only the total amount of ¹⁴C accumulated in graphite, contribution of ¹⁴C accumulation channel according to ¹³C(n, γ)¹⁴C reaction, as well as the total contribution of ¹⁴N(n, p)¹⁴C reaction on impurity nitrogen and on nitrogen of blow-

down gas mixture (as the difference between the total amount of ¹⁴C and the fraction of ¹⁴C accumulated in ¹³C(n, γ)¹⁴C reaction). Here the problem of estimating the values of contributions of accumulation channels on impurity nitrogen and on blowdown gas remains to be unresolved.

Application of IRT-T reactor for resolving problems of graphite radioactive wastes

Capabilities of such IRT-T reactor (IRT MEPhI) were successfully used before within the framework of investigation of the problem of irradiated graphite of shutdown PUGR (investigation of impurity elements in graphite; determination of isotopic composition of certain actinides contained in graphite by neutron activation analysis methods).

Parallel irradiation of batches of non-irradiated graphite contained in different gaseous environments with thermal neutron flux constitutes the basis of the suggested studies. It is suggested to qualitatively plan the procedure of the suggested experiments as follows:

- Design and manufacturing of containers for irradiation of samples in one of measurement channels of the IRT-T reactor. Design of containers and layout of organization of irradiation in the reactor provide for creating inside the container of gaseous atmosphere (nitrogen, argon, helium, nitrogen-helium mixture, carbon dioxide) and for maintaining its parameters during the whole period of irradiation.
- Preparation of two batches of samples from one graphite product (for reducing variation of nitrogen impurities) consisting of five ten samples each. Mass and dimensional characteristics of the samples are determined by the dimensions and design of containers for irradiation.
- 3. Arrangement of batches of samples in two different containers. Creation of nitrogen (nitrogen-helium) atmosphere in one of the containers and atmosphere consisting of inert gas (argon, helium) in the second container.
- 4. Irradiation of containers in the measurement channel of the IRT-T reactor. The main irradiation conditions are as follows:
- batches of samples must be irradiated by thermal neutron flux of the same intensity;
- gaseous atmosphere and its parameters within the volume of containers must be maintained during the whole duration of irradiation.
- Extraction of containers upon expiration of the preset time of irradiation. Interim cooling down of containers (if necessary).
- 6. Determination of activity of ¹⁴C isotope in irradiated graphite samples by taking samples for assay from ir-

radiated graphite samples in the quantities sufficient for analysis.

 Repetition of the above operations for the same sample according to paragraphs 3-6 above for the purpose of determination of dynamics of ¹⁴C accumulation.

Data on thermal neutron flux in the GEK-4 horizontal measurement channel of the IRT-T (IRT TPU) reactor used for nuclear doping of silicon nuggets can be applied for preliminary estimation of duration of irradiation of samples. Typical values of thermal neutron flux on the measurement section of GEK-4 is ~ $(3-5)\cdot 10^{12}$ cm⁻²s⁻¹. The methodology for determining concentration of ¹⁴C in irradiated graphite based on the transformation of graphite sample into CO₂ with subsequent trapping and measurement of the obtained solution using liquid scintillation spectrometers allows determining activity of 14C with minimal detectable activity equal to 0.01 Bq per sample. For achieving optimal accuracy of measurements, it is advisable to collect during irradiation activity of graphite induced by ¹⁴C equal to not less than $\sim 10^2$ Bq/g. Characteristic time of irradiation of reactor graphite to collect such activity levels from ¹⁴C will amount to about ten days.

Dynamics of ¹⁴C accumulation during irradiation in GEK-4 of the IRT-T reactor will have linear character because the following processes do not produce effect on the accumulation curve:

- Burnup of parent isotopes (13C and 14N) and bombardment of generated 14C because of low values of neutron absorption cross-sections (see Table 1);
- Decay of ¹⁴C because period of irradiation is negligibly small as compared with half-life for the radionuclide.

The dynamics of ¹⁴C accumulation generated in graphite samples irradiated in inert and nitrogen atmosphere is qualitatively represented in Fig. 5.

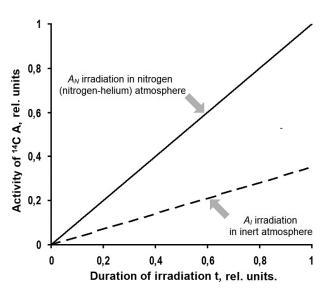


Figure 5. Qualitative dynamics of accumulation of ¹⁴C generated in graphite samples under irradiation in inert and nitrogen (nitrogen-helium) atmosphere. The dynamics was defined by the authors.

Different slope of ¹⁴C accumulation curves for graphite samples is explained by the presence of additional channel of generation of the isotope in question according to ¹⁴N(n, p)¹⁴C reaction on gaseous nitrogen in the container filled with nitrogen (nitrogen-helium) atmosphere. Accumulation of ¹⁴C in the container with inert atmosphere is determined only by ¹³C(n, γ)¹⁴C reactions on ¹³C isotope in the natural mixture of carbon isotopes and by ¹⁴N(n, p)¹⁴C reactions on nitrogen contained in the form of impurity in the fresh graphite. Thus, at any time moment *t* fraction of ¹⁴C accumulated in graphite according to ¹⁴N(n, p)¹⁴C reaction from nitrogen containing gaseous environment and shaping the component of heterogeneously distributed ¹⁴C will be determined by the following expression:

$$v_{gas} = (A_N(t) - A_I(t)) / A_N(t),$$
 (1)

where v_{gas} is the fraction of ¹⁴C accumulated in graphite according to ¹⁴N(n, p)¹⁴C reaction from nitrogen containing environment; $A_N(t)$ is the specific activity of ¹⁴C in graphite samples irradiated in nitrogen containing environment at time moment t; $A_I(t)$ is the specific activity of ¹⁴C in graphite samples irradiated in inert gaseous environment at time moment t.

Fraction of 14 C accumulation of which is determined by 14 N(n, p) 14 C reaction on nitrogen contained in the form of impurity in fresh graphite will be determined by the following expression:

$$v_{\rm imp} = 1 - v_{\rm gas} - v_{\rm C}, \qquad (2)$$

where v_{imp} is the fraction of ¹⁴C accumulation of which is determined by ¹⁴N(n, p)¹⁴C reaction on nitrogen contained in the form of impurity in fresh graphite; v_c is the fraction of ¹⁴C accumulation of which is determined by ¹³C(n, γ)¹⁴C reaction on ¹³C isotope in the natural mixture of carbon isotopes.

Fraction v_c is determined by calculation using the values of thermal neutron fluence during the period of irradiation, the data on ¹³C content in the natural mixture of carbon isotopes and the neutron radiative capture cross-sections for ¹³C.

Studies are conducted during recent period both in Russia and abroad on selective separation of 14C from samples of irradiated graphite (Rublevsky et al. 2004, Pageot et al. 2016, Smith et al. 2012, Dunzik-Gougar and Smith 2014, Fachinger et al. 2008, Dirk et al. 2013, Von Lensa et al. 2011, Sibermann et al. 2014). Analysis of experience of such studies demonstrates that the most efficient are the methods based on thermal processing of irradiated graphite in gas or vapor-gas environment (in inert and/or weakly oxidizing environment) (Sach and Williams 1974, Kane et al. 2013, Poluektov et al. 2014). In some cases, the value of selective yield of 14C reaches 70% with relatively low loss of mass of graphite (within the limits of 5%). Practical implementation of the process in question can significantly reduce potential danger of graphite radioactive wastes due to the reduction of both the graphite

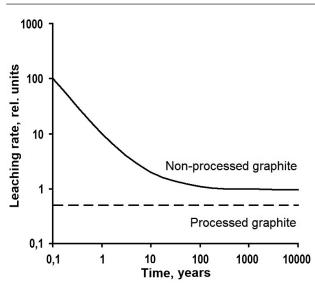


Figure 6. Qualitative dynamics of ¹⁴C leaching for non-processed irradiated graphite and for irradiated graphite after separation of heterogeneously distributed ¹⁴C by thermal processing in gas environments. Forecast dynamics was defined by the authors.

activity for the given isotope, and the rate of its leaching (LaBrier and Dunzik-Gougar 2015, Wickham et al. 2017) by the removal in the processing of the weakest bound and heterogeneously distributed ¹⁴C isotope (Fig. 6).

One of the criteria of advisability of implementation of such processing is the fraction of heterogeneously distributed ¹⁴C which is determined in the process of suggested experimental studies using nuclear reactor of IRT-T type.

References

- Dirk V, Kathrin B, Benjamin K, Bruno T (2013) Thermal treatment of neutron-irradiated nuclear graphite. Nuclear Engineering and Design 265: 294–309. https://doi.org/10.1016/j.nucengdes.2013.09.007
- Dunzik-Gougar ML, Smith TE (2014) Removal of carbon-14 from irradiated graphite. Journal of Nuclear Materials 451: 328–335. https://doi.org/10.1016/j.jnucmat.2014.03.018
- EPRI (2006) Graphite Decommissioning: Options for Graphite Treatment, Recycling, or Disposal, including a discussion of Safety-Related Issues. Technical Report 1013091. https://pdfs.semanticscholar.org/1367/38dccadbc420b7a112af9dd4c3b6885c6e5d.pdf
- Fachinger J, von Lensa W, Podruhzina T (2008) Decontamination of nuclear graphite. Nuclear Engineering and Design (238): 3086– 3091. https://doi.org/10.1016/j.nucengdes.2008.02.010
- IAEA (2007) Disposal aspects of low and intermediate level decommissioning waste. Technical Report IAEA-TECDOC-1572. Vienna, IAEA Publ. http://www-pub.iaea.org/MTCD/publications/PDF/TE_1572_companion_CD_web.pdf [accessed Sept. 4 2017]
- Kane JJ, Karthik C, Ubic R, Windes WE, Butt DP (2013) An oxygen transfer model for high purity graphite oxidation. Carbon 2013: 49–64. https://doi.org/10.1016/j.carbon.2013.02.053
- LaBrier D, Dunzik-Gougar ML (2015) Identification and location of 14C-bearing species in thermally treated neutron irradiated graphites NBG-18 and NBG-25: Pre- and Post-thermal treatment. Journal

For commercial Russian-designed UGR this fraction is estimated to be at the level of 30 - 90% of total concentration of the isotope in question in graphite (Rublevsky et al. 2004). Such spread of estimates is determined by the dispersion of parameters of blowdown gas mixture, by characteristics of crystalline and porous structure for different graphite brands, as well as by the dispersion of concentrations and parameters of volume distribution of nitrogen impurities in fresh graphite.

Conclusion

Thus, in the conduct of experiments on research IRT-T nuclear reactor for the purpose of determination of selectively removed fraction of ¹⁴C for all types of graphite radioactive wastes stored by different entities in the RF which are operating (operated before) UGR it is advisable to use as the material for the studies all brands of graphite applied for manufacturing parts of graphite stacks of indigenous UGRs. It has to be taken into consideration here that during irradiation of samples of stacks of RBMK-1000 reactors it is necessary to use not pure nitrogen but, instead, nitrogen-helium mixture with parameters typical for gaseous environment created in the graphite stack of reactors of this type. Implementation of similar studies of specific features of ¹⁴C accumulation in graphite of foreign-designed reactors is also possible, in principle, under the condition of maintaining in one of the irradiated containers of carbon dioxide environment.

of Nuclear Materials 460: 174-183. https://doi.org/10.1016/j.jnucmat.2015.01.063

- Liu J, Wang C, Dong L, Liang T (2016) Study on the Recycling of Nuclear Graphite after Micro-Oxidation. Nuclear Engineering and Technology 48: 182–188. https://doi.org/10.1016/j.net.2015.08.007
- Pageot J, Rouzaud J-N, Gosmain L, Deldicque D, Comte J, Ammar MR (2016) Nanostructural characterizations of graphite waste from French gas-cooled nuclear reactors and links with 14C inventory. Carbon 105: 77–89. https://doi.org/10.1016/j.carbon.2016.04.024
- Pavliuk AO, Kotlyarevskiy SG, Bespala EV,Zakharova EV, Ermolaev VM, Volkova AG (2018) Experience of on-site disposal of production uranium-graphite nuclear reactor, Journal of Environmental Radioactivity 184–185: 22–31. https://doi.org/10.1016/j. jenvrad.2018.01.005
- Poluektov PP, Kashcheev VA, Ustinov OA, Musatov ND, Yakunin SA, Karlina OK, Diordii MN (2014) Physicochemical aspects of reactor graphite incineration. Atomic Energy 116: 105–109. https:// doi.org/10.1007/s10512-014-9826-z
- Romenkov AA (2011) Achieved results: Handling radioactive graphite during decommissioning uranium-graphite reactors using the technology of graphite oxidation in molten salt. Rosenergoatom 2011(3): 32–35 [in Russian].

- Rublevsky VP, Yatsenko VN, Chanyshev EG (2004) The role of carbon-14 in technogeneous irradiation of people. Moscow. IzdAT Publ., 197 pp. [in Russian].
- Sach RS, Williams WJ (1974) The diffusion of 14C in nuclear graphite. Carbon 12: 425–432. https://doi.org/10.1016/0008-6223(74)90008-6
- Sibermann G, Moncoffre N, Toulhoat N, Bererd N, Perrat-Mabilon A, Laurent G, Raimbault L, Sainsot P, Rouzaud J-N, Deldicque D (2014) Temperature effects on the behavior of carbon 14 in nuclear graphite. Nuclear Instruments and Methods in Physics Research, Section B: Beam Interactions with Materials and Atoms 332: 106–110. https://doi.org/10.1016/j.nimb.2014.02.040
- Smith TE, McCrory S, Dunzik-Gougar ML (2012) Limited oxidation of irradiated graphite waste to remove surface carbon-14. Idaho, Idaho State University Publ. http://dx.doi.org/10.5516/NET.06.2012.025
- Von Lensa W, Vulpius D, Steinmetz HJ, Girke N, Bosbach D, Thomauske B, Banford AW, Bradbury D, Grambow B, Grave MJ, Jones AN, Petit L, Pina G (2011) Treatment and disposal of irradiated graphite and other carbonaceous waste. Atw-International Journal for Nuclear Power 57: 263–269.
- Vulpius D, Baginski K, Fischer C, Thomauske B (2013) Location and chemical bond of radionuclides in neutron-irradiated nuclear graphite. Journal of Nuclear Materials 438: 163–177. https://doi. org/10.1016/j.jnucmat.2013.02.027
- Wickham A, Steinmetz H-J, O'Sullivan P, Ojovan MI (2017) Updating irradiated graphite disposal: Project 'GRAPA' and the international decommissioning network. Journal of Environmental Radioactivity 171: 34–40. https://doi.org/10.1016/j.jenvrad.2017.01.022